LSV6-10-2 NCP

2-Way,2-Position,Normally closed Poppet-type Solenoid Valve

DESCRIPTION

A solenoid operated, 2-way,2-position,normally closed, poppet-type cartridge valve.

OPERATION

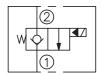
When de-energized, the valve acts as a check valve, allowing flow from 1 to 2, while blocking flow from 2 to 1.

When energized, the poppet lifts to open the 2 to 1 flow path.

Operation of Manual Override Option

To override, push button in, twist counterclockwise 180° and release. In this position, the valve will remain open in a detented condition. To return to normal operation, push button in, twist clockwise 180° and release. Override will be detented in this position.

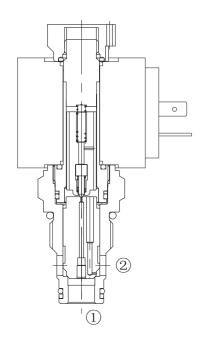
SYMBOL

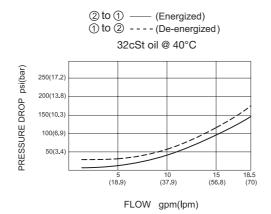


SPECIFICATIONS

Max.Operating Pressure	350bar
Flow	See PRESSURE DROP VS.FLOW graph.
Internal Leakage	3 drops/min max. at 350bar
Temperature	-40°F to +212°F(-40°C to +100°C)
Coil Duty Rating	Continuous from 85% to 115% of nominal voltage
Filtration	See page N-1
Fluids	Mineral-based fluids with viscosities of 7.4 to 420 cSt.
Cavity	10-2,See page M-2
Housing Material	Steel & Ductile iron rated to 350bar

PRESSURE DROP VS.FLOW







TO ORDER



1 Function

LSV6=Solenoid Valve

2 Size

10=10 Size

3 Flow Path

2= 2-Way

4 Style

NC=Normally Closed

5 **Type**

P=Poppet

6 Manual Override Options

Omit= None

M=Manual Override

7 Coil Voltage

1=12 VDC **2**=24 VDC

3=110 VAC

4=220 VAC

8 Coil Connector Type

D= Double Lead

ER= Deutsch Connector(Water-proof Coil)

H= Hirschmann

9 Port Size

Omit=None

8T=SAE 8 **4G**=G 1/2

See page K-4 for detail of housing

XOther port sizes are available

INSTALLATION DIMENSIONS

Coil Must Be Installed With Letter Up

Unit=Millimeters

